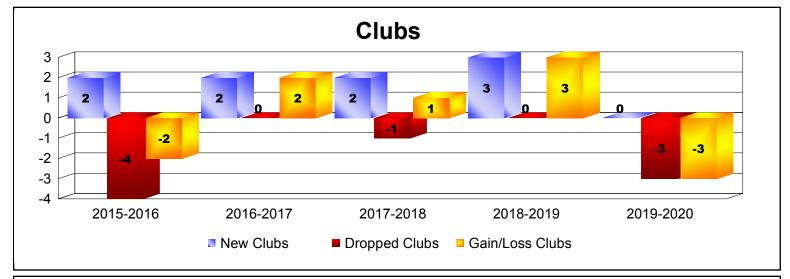
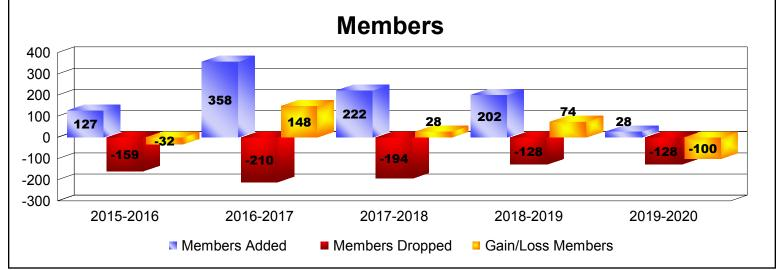
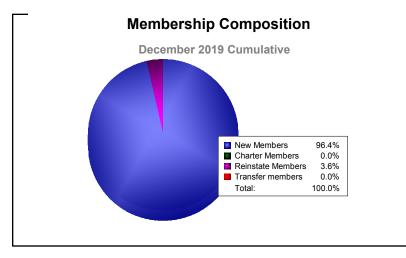
District R 2

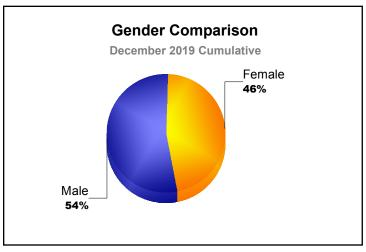
As of December 2019 Cumulative

Year	New Clubs	Dropped Clubs	Gain/ Loss Clubs	New Members	Charter Members	Reinstate Members	Transfer Members	Total Member Added	Total Members Dropped	Gain/ Loss Members
2015-2016	2	-4	-2	79	44	1	3	127	-159	-32
2016-2017	2	0	2	228	91	38	1	358	-210	148
2017-2018	2	-1	1	161	55	5	1	222	-194	28
2018-2019	3	0	3	104	84	10	4	202	-128	74
2019-2020	0	-3	-3	27	0	1	0	28	-128	-100
Average	2	-2	0	120	55	11	2	187	-164	24









MBR0065 Page 1 of 1 1/6/2020 4:35:56AM